

Ø400MM COMPACT 5-AXIS MACHINING CENTER

# DVF

4000





### **DVF** 4000

Newly added 5-axis model, DVF 4000 has significantly improved reliability and productivity for high speed 5-axis machining. And grease lubrication is applied on X/Y/Z-axis as standard for eco-friendly and cost-saving operation. A stable structure and compact footprint is ideal for the production of small and medium size workpieces with complex shapes.





From small high precision medical parts to small & medium-sized automobile, aerospace and semiconductor parts, it is possible to cover various applications for both AL die-cast high-speed light cutting cut machining with DVF's high rigidity, high speed spindle and solid column strucure table.



# HIGH SPEED, HIGH-PERFORMANCE 5-AXIS

- 12000 / 15000 r/min direct-coupled high speed spindle
- Ø400 mm rotary tilting table (opt: Ø500mm)
- Max. workpiece weight 200kg
- RGC(Roller Gear Cam) driven type B/C-axis

#### **USER-FRIENDLY MACHINE**


- Compact footprint
- Grease lubrication system
- Easy operator's access to machine
- Compact automation system(AWC)
- Enhanced chip disposal capability(flushing, chip conveyor)

#### **HIGH PRECISION MACHINING**

- Integrated thermal compensation systems for spindle and structure
- Spindle cooling provided as standard
- B/C-axis rotary encoder provided as standard

# BASIC STRUCTURE

High precision roller LM guideways on all X/Y/Z-axes promise higher accuracy and structural stability.



#### **Table size**

**Ø400** mm ø15.7 inch

**Ø500 x 460** mm option Ø19.7 inch x 18.1 inch

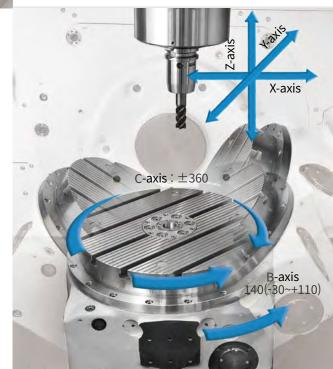
#### **Maximum workpiece size**

**Ø500 x H480** mm ø19.7 inch x 18.9 inch

#### Maximum workpiece weight

**200** kg 440.9 lbs

Description		Unit	DVF 4000	
Travel distance	X-axis	mm (inch)	620 (24.4)	
	Y-axis	mm (inch)	440 (17.3)	
	Z-axis	mm (inch)	430 (16.9)	
	X-axis	m/min (ipm)	36 (1417.3)	
Rapid traverse rate	Y-axis	m/min (ipm)	36 (1417.3)	
	Z-axis	m/min (ipm)	36 (1417.3)	



# SPINDLE SPECIFICATIONS

Providing stable machining performance with a high-speed, direct-coupled spindle.



#### **Maximum speed**

**12000** r/min (*Grease type lubrication*)

**15000** r/min (Air-oil type lubrication)

Maximum power / torque

**18.5** kW / **118** N·m 24.8 hp / 87.1 ft-lbs

- Oil cooling, spindle smart thermal control as standard
- Tool clamp confirmation sensor

#### **COVER ALL POSSIBILITIES**

With cutting-edge technology and an automation-ready framework, this machine elevates your 5-axis capability.









# **MAGAZINE SPECIFICATIONS**

Servo tool magazine delivers high productivity and reliability.







**120** TOOLS

#### **Tool type**

**ISO #40** 

#### **Tool capacity**

DRUM TYPE 30, 40 tools

chain type **60, 120** tools

#### **Maximum tool diameter**

continuous **75** mm 3.0 inch

W/O ADJACENT TOOLS

**125** mm 4.9 inch

#### **Maximum tool length**

**300** mm 11.8 inch

#### Maximum tool weight

**8** kg 17.6 lb

#### **Tool-to-tool**

т-т-т **1.3** second

**4.6** second

# STANDARD | OPTIONAL SPECIFICATIONS

A range of options is available to suit individual requirements.

Description	Features	DVF 4000	
inindle	12000r/min	•	
Spindle	15000r/min		0
	30ea, Drum type		•
Tool Magazine	40ea, Drum type		0
	60ea, Chain type		0
	120ea, Chain type		0
	BIG PLUS BT40		•
Tool type(shank)	CAT40/DIN40/HSK-A63		0
	FLOOD 2.5kW, 0.2MPa, 325L/min		•
	12005	None	•
		4.0kW, 2.0MPa, Cyclone filter	0
		4.0kW, 2.0MPa, Paper filter	<u></u>
	TSC		
	ISC	3.7kW, 3.0MPa, Cyclone filter	
Coolant		3.7kW, 3.0MPa, Paper filter	0
		7.5kW, 7.0MPa, Cyclone filter	0
		7.5kW, 7.0MPa, Paper filter	0
	Chiller	5800W(60Hz) / 4800W(50Hz)	0
	OIL SKIMMER None		•
		BELT TYPE	0
	Coolant level switch _Low / High		0
		Chip pan	•
	Chip conveyor	Left side, Hinged belt type	0
		Left side, Drum type	0
	Chin hughet	Folklift type, 300L	0
al ' P '	Chip bucket  Rotation type, 300L		0
Chip disposal	Air blower		0
	Air gun		0
	Coolant gun	0	
	Cootain guii	Preparation(including internal hose)	0
	Mist collector	0.75kW(water soluble, none water soluble)	<u></u>
	Rotary joint	Hyd. Fixture line thru table center(Max. 6 port)	
Rotary table	Air clamping	B-axis/C-axis	
	Fixture interface	2AB+GAP SENSING(5 PORTS)	0
	Spindle Smart Thermal Control		
A e e	Structure Smart Thermal Control Linear scale X/V/7 axis		
Accuracy	Linear scale	X/Y/Z axis	0
	Pulse encoder	X/Y/Z axis	<u> </u>
	Rotary encoder	B/C axis	<u> </u>
	IKC(Intelligent Kinematic Compensation)	IKC Ready_S/W only	0
	,g	IKC Ready_S/W +Receiver(RMI-Q)	0
	Auto tool length measurement	TS27R(Renishaw, Touch type)	0
Measurement		ZX SPEED(Blum, Touch type)	0
		NC4S(Renishaw, Laser type)	0
	Auto workniego magguroment	RMP60(Renishaw)	0
	Auto workpiece measurement	TC-60(Blum)	0
	AWC(Automatic Workpiece Changer)	6/8/12 pallets	0
Automation	Multi-AWC	28/32/40 pallets	0
		Front door, with safety edge	0
	AUTO DOOR	Side door, with safety edge	0
		Roof door	0
	LED work light		
	3 color signal tower		
Others	EZ Work		
Others	EZ Guide i		
	Automatic power off	0	


<sup>\*</sup> Please contact DN Solutions for detailed specification information. \*Special Quotation.

• Standard Optional x Not applicable

<sup>\*\*</sup>When using a semi-synthetic type or synthetic type, contact our sales representative or service center in advance.

# **PERIPHERAL EQUIPMENT**

#### **Automatic Tool Measurement**



#### **Automatic Workpiece Measurement**

Touch probe: RMP60(Renishaw), TC-60(Blum)

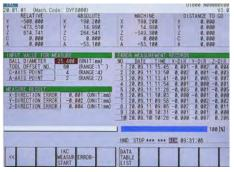


#### Intelligent kinematic compensation for 5-axis machining

For high-accuracy 5-axis machining, the Intelligent Kinematic Compensation function is recommended. This function minimizes errors in complex 5-axis machining applications by maintaining the tool point in the correct position relative to the workpiece.

In order to use this function, the following optional items are required:





Prositioning with man1, data input

\*\*To Pealitaning with mal1

\*\*Stating pegin is A west\*\*

\*\*Object of the stating stating

RECEIVER Recommended Option



FANUC NC: IKC

HEIDENHAIN NC; IKC

TOUCH PROBE Recommended



DATUM BALL Recommended Option



AUTO TOOL MEASUREMENT Reco




MASTER TOOL Recommended Option



#### **AWC, Multi-AWC**

A compact loading/unloading automation capable of mounting up to 40 workpieces.





\*Illustrated with DVF5000 & AWC(enable to partially differ from real manufacturing product

#### AWC option

A compact automation system providing fast, reliable and high productivity workpiece change capabilities.




#### Multi-AWC option

Automation solution capable of loading up to 40 workpieces.

Description	Pallet size	Count	Max. workpiece dimensions	Max. loading
AWC	250 x 250 mm (9.8 x 9.8 inch)	12ea	Ф300 x 350mm (11.8 x 13.8 inch)	130 kg (286.6 lb)
	350 x 350 mm (13.8 x 13.8 inch)	8ea	Ф400 x 350mm (15.7 x 13.8 inch)	250 kg (551.1 lb)
	400 x 400 mm (15.7 x 15.7 inch)	6ea	Ф450 x 350mm (17.7 x 13.8 inch)	250 kg (551.1 lb)
Multi- AWC	250 x 250 mm (9.8 x 9.8 inch)	40ea (10x4 tiers)	Ф300 x 350mm (11.8 x 13.8 inch)	65 kg, 130 kg (143.3, 286.6 lb)
	350 x 350 mm (13.8 x 13.8 inch)	32ea (8x4 tiers)	Ф400 x 350mm (15.7 x 13.8 inch)	250 kg (551.1 lb)
	400 x 400 mm (15.7 x 15.7 inch)	28ea (7X4 tiers)	Ф450 x 350mm (17.7 x 13.8 inch)	250 kg (551.1 lb)

#### AWC pallet storage-table configurations

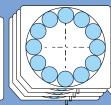




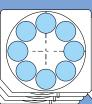


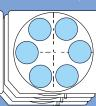


400 X 400



(9.8 X 9.8) 40EA

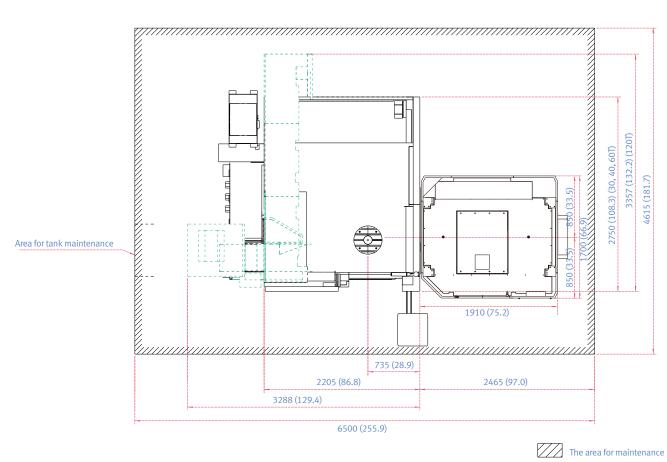




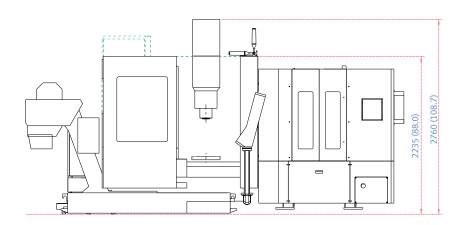
(15.7 X 15.7) 28EA

# AWC DIMENSIONS

Units : mm (inch)



TOP



FRONT

### FANUC 31i PLUS

Fanuc 31i Plus maximizes customer productivity and convenience.

#### 15" Touch screen + New OP

DN Solutions Fanuc 31iB/B5 Plus' operation panel enhances operating convenience by incorporating common-design buttons and layout. It features a Qwerty keyboard for fast and easy data input and operation.

#### Fanuc 31i Plus

#### **USB and PCMCIA card QWERTY** keyboard



#### iHMI touchscreen

iHMI provides an intuitive interface that uses a touchscreen for quick and easy operation.

#### Range of applications

Providing various applications related to planning, machining, improvement and utility, for customer convenience.



### NUMERIC CONTROL SPECIFICATIONS

#### **FANUC**

Item		Cuacifications	F31iB5 Plus	0i PLUS
		Specifications	DVF 4	1000
Controlled axis	Controlled axes		5 (X,Y,Z,B,C)	5 (X,Y,Z,B,C)
	Simultaneously controlled axes		5 axes	4 axes
	Additional controlled Axis	Add 1 Axis (5th Axis)	•	•
	Fast data server		0	0
	Memory card input/output		•	•
Data input/output	USB memory input/output		•	•
	Large capacity memory(2GB)*2	Available Option only with 15" Touch LCD (iHMI Only) *2)	0	0
	Embedded Ethernet		•	•
Interface function	Fast Ethernet		0	0
	Enhanced Embedded Ethernet function		•	•
Onevation	DNC operation	Included in RS232C interface.	•	•
Operation	DNC operation with memory card		•	•
	Workpiece coordinate system	G52 - G59	•	•
Dua !	Addition of workpiece coordinate system	G54.1 P1 X 48 (48 pairs)	•	•
Program input	Tool number command		T4 digits	T4 digits
	Tilted working plane indexing command	G68.2 TWP	•	•
Feed function	Al contour control II	G5.1 Q_, 200 Blocks	X	•
	Al contour control II	G5.1 Q_, 1000 Blocks	•	Х
	High smooth TCP		•	Χ
Operation guidance	EZ Guide i (Conversational Programming Solution)		•	•
function	EZ Work		•	•
Setting and display	CNC screen dual display function		•	•
Network	FANUC MTConnect		0	0
Network	FANUC OPC UA		0	0
Others	Display unit	15" color LCD with Touch Panel	•	•
		1280M(512KB)_1000 programs	0	Х
		2560M(1MB)_1000 programs	0	X
		5120M(2MB)_1000 programs	0	•
	Part program storage size ( Number of	10240M(4MB)_1000 programs	•	X
	Part program storage size & Number of registerable programs	20480M(8MB)_1000 programs	0	X
	G F 6	2560M(1MB)_2000 programs	0	X
		5120M(2MB)_4000 programs	0	X
		10240M(4MB)_4000 programs	0	X
		20480M(8MB)_4000 programs	0	Х

### EZ WORK

The software developed by DN Solutions's own technology provides numerous functions designed for convenient operation.

#### **EZ** work

The EZ work package delivers speed and efficiency. This menu-driven innovation not only helps customers reduce setup times, but also simplifies common tasks and procedures, reducing the potential for errors. EZ work reduces operating time, protects machinery, enhances quality and speeds up maintenance interventions.



#### **Thermal Compensation**

A function to maintain high-precision machining quality by analyzing and correcting the amount of thermal displacement of a structure through a temperature sensor



#### **Operation Rate**

Machine operation history management function by date based on load



#### M/G-Code List

Functional description of M code and G code



#### **Adaptive Feed Control**

Function to control feedrate so that the cutting can be carried out at a constant load



#### **Tool Management**

Function to manage tool information [Tool information / Tool No. / Tool condition (normal, large diameter, worn / damaged, used for the rst time, manual) / Tool name]



#### IKC (DCP-I)

The function to compensate the position of the workpiece and the tool tip to be constant regardless of the rotation of the rotating shaft error



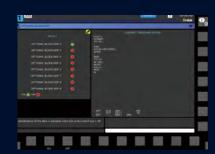
#### **Spindle Warm Up**

A function that assists spindle warm-up for spindle life when the spindle has not been used for a certain period of time



#### **ATC Recovery**

Function to view detailed info with recommended actions and to perform step-by-step operation manually (when an alarm is triggered during an ATC operation)



#### **Addition of Optional Block Skip**

In addition to the OPTIONAL BLOCK SKIP of the operation panel, the function to skip a specific block selected in the machining program

# POWER | TORQUE

### 12000 r/min Direct

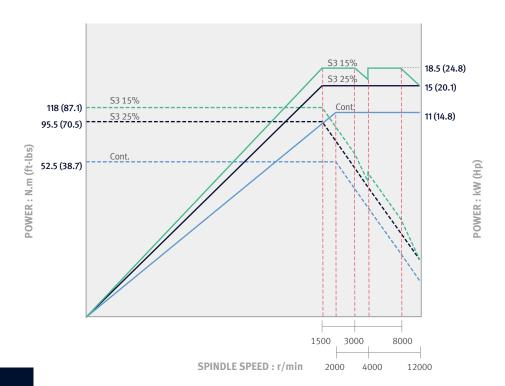
speed: **12000** r/min

Power: **18.5/11** kW

24.8/14.8 Hp

Torque: **118** N·m

87.1 ft-lbs



### 15000 r/min Direct

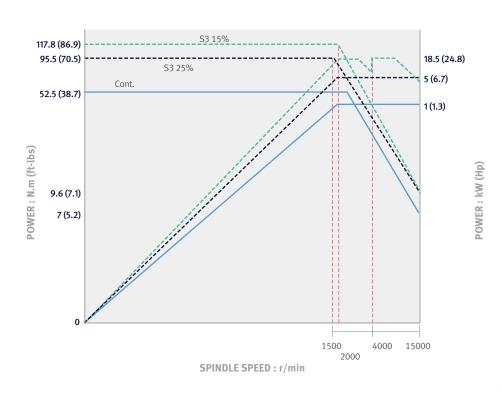
Speed: **15000** r/min

Power: **18.5** kW

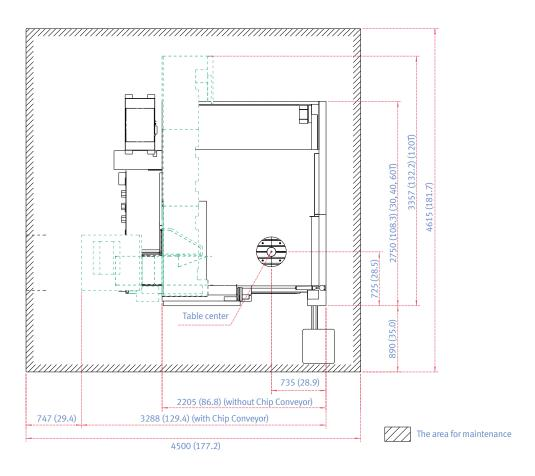
24.8 Hp

Torque: **117.8** N·m

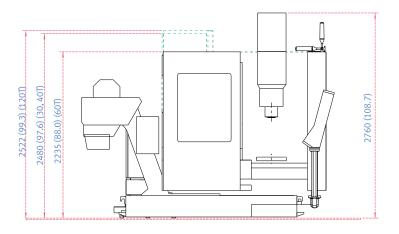
86.9 ft-lbs



Units : mm (inch)



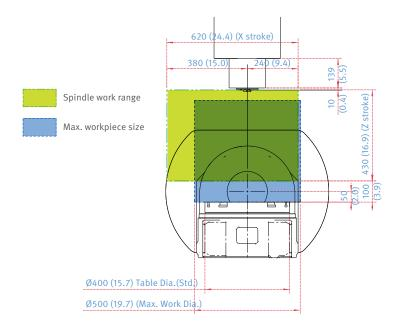
TOP

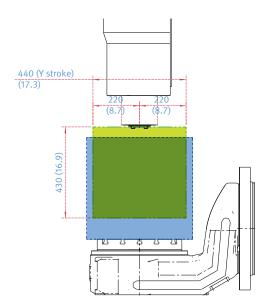


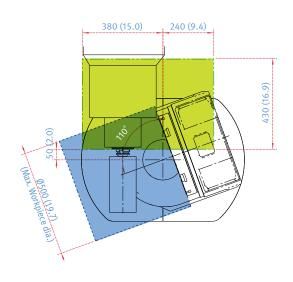
FRONT

# INTERFERENCE

Units : mm (inch)







# MACHINE SPECIFICATIONS

Description		Unit	DVF 4000		
Travels	Travel distance	X axis	mm (inch)	620 (24.4)	
		Y axis	mm (inch)	440 (17.3)	
		Z axis	mm (inch)	430 (16.9)	
		B axis	deg	140 (-30~+110)	
		C axis	deg	360	
Table	Table size		mm (inch)	Ø400 {Ø500 x 460} (Ø15.7 {Ø19.7 x 18.1})	
	Max. workpiece size	Max. workpiece size		Ø500 X H480 (Ø19.7 X H18.9)	
	Table loading capacity		kg (lb)	200 (440.9)	
	Max. spindle speed		r/min	12000 {15000}	
Spindle	Max. spindle power		kW (Hp)	18.5/11 (S3 15%/Cont) (24.8/14.8)	
	Max. spindle torque		N·m	117.8	
		X axis	m/min (ipm)	36 (1417.3)	
	Rapid traverse rate	Y axis	m/min (ipm)	36 (1417.3)	
eedrate		Z axis	m/min (ipm)	36 (1417.3)	
		B axis	r/min	20	
		C axis	r/min	20	
	Type of tool shank		-	ISO #40	
	Tool storage capa.		ea	30 {40, 60, 120}	
		Continous	mm (inch)	75 (3.0)	
Automatic	Max. tool diameter	Without adjacent tools	mm (inch)	125 (4.9)	
ool :hanger	Max. tool length		mm (inch)	300 (11.8)	
	Max. tool weight		kg (lb)	8 (17.6)	
	Tool change (T-T-T)		sec	1.3 (60Hz)	
	Tool change time (C-T-C)		sec	4.6 (60Hz)	
Fank capacity	Coolant tank capacity		L (gal)	485 (128.1)	
Machine dimensions	Height		mm (inch)	2760 (108.7)	
	Length x Width		mm (inch)	2750 x 2205 (108.3 x 86.8)	
	Width		kg (lb)	7500 (16534.4)	
Control	NC system		-	DN Solutions Fanuc i Plus / Fanuc 31iB5 Plus	

## **WHY** 5-AXIS MACHINING?

### Single setup efficiency

5-axis machining allows you to approach the workpiece from all angles, with complete access to five sides of the part in a single setup. This reduces the overall number of part setups compared to traditional machining, which minimizes machine downtime and maximizes chip making time.



#### Improved part accuracy

When making parts with multi-sided features using traditional 3-axis machining, multiple part setups are required. This means new inaccuracies can arise each time the workpiece is repositioned. 5-axis machining eliminates stacked tolerances and improves overall part dimensional accuracy.

### **Extended machine shop capability**

DN Solutions 5-axis machines open up new doors for your machine shop. The increased efficiency will make you instantly more competitive, and full 5-axis machining capabilities give you the opportunity to quote on jobs that previously weren't possible. So, what are you going to make today?



"Compared with similar machines from Japan or Europe, DN Solutions has the same level of precision and quality at a better value for money." "Our DN Solutions 5-axis is making complex, high precision parts for aerospace and defense. Cycle times have been reduced dramatically."

- Aerotech Precision Manufacturing, Great Britain

### WHY DN SOLUTIONS

The DN Solutions promise, MACHINE GREATNESS, has two important meanings. The first is simple: DN Solutions makes great machines. The second is a challenge to our end-users. With a product line that is this comprehensive, accurate and reliable, we equip our customers to machine greatness. The big question: *Why should you choose DN Solutions over other options?* 

Here's why...



# WHAT YOU MAKE AND HOW YOU MAKE IT MATTERS—SO MAKE IT GREAT WITH DN SOLUTIONS.

#### **UNBEATABLE MACHINES**

You won't find a more comprehensive range or a better combination of value, performance and reliability anywhere else.

#### **ROBUST PRODUCT LINE**

We offer an impressive range of machine models and hundreds of configurations. Whatever your machining needs and requirements, there's a DN Solutions for you.

# READILY AVAILABLE - ANYWHERE IN THE WORLD

Machining centres (including 5-axis machines), lathes, multi-tasking turning centres and mill-turn machines, and horizontal borers with best-in-class specifications are all available…ready to install.

#### **EXPERT SERVICE**

Our dedicated, experienced and knowledgeable team is totally committed to improving your productivity, growth and success.

# RESPONDING TO CUSTOMERS ANYTIME, ANYWHERE

#### **DN Solutions Global Network**

DN Solutions provides systems-based professional support services, before and after the machine tool sale, by responding quickly and efficiently to customers. By supplying spare parts, product training, field service and technical support, we provide the expert care, attention and assistance our customers expect from a market leader.

Global sales and service support network		51	Technical centers Technical center, Sales support, Service support, Parts support
4	Corporations	200	Service posts
155	Dealer networks	3	Factories



# CUSTOMER SUPPORT AND SERVICES

#### We're there for you whenever you need us.

We help our customers operate at maximum efficiency by providing them with a range of tried, tested and trusted services - from pre-sales consultancy to post-sales support.



#### **Field services**

- On-site service
- Machine installation and testing
- Scheduled preventive maintenance
- Machine repair service



#### Parts supply

- Supplying a wide range of original DN Solutions spare parts
- Parts repair service



#### **Training**

- Programming, machine setup and operation
- Electrical and mechanical maintenance
- Applications engineering



#### **Technical support**

- Supports machining methods and technology
- Responds to technical queries
- · Provides technical consultancy





Head Office





**DN Solutions Europe** Emdener Strasse 24, D-41540 Dormagen, Germany Tel: +49-2133-5067-100 Fax: +49-2133-5067-111

#### **DN Solutions India**

No.82, Jakkuar Village Yelahanka Hobil, Bangalore-560064

Tel: + 91-80-2205-6900 E-mail: india@dncompany.com

dn-solutions.com

*DN Solutions China*Room 101,201,301, Building 39 Xinzhuan
Highway No.258 Songjiang District
China Shanghai (201612)

Tel: +86 21-5445-1155 Fax: +86 21-6405-1472

#### Sales inquiry

sales@dncompany.com

#### **DN Solutions America**

Tel +82-2-6972-0370/0350 Fax+82-2-6972-0400

19A Chapin Road, Pine Brook New Jersey 07058, United States

22F T Tower, 30, Sowol-ro 2-gil Jung-gu, Seoul, Korea, 04637

Tel: +1-973-618-2500 Fax:+1-973-618-2501

#### \* For more details, please contact DN Solutions.

<sup>\*</sup> Specifications and information contained within this catalogue may be changed without prior notice.

