

HIGH PRODUCTIVITY
COMPACT VERTICAL MACHINING CENTER

## DNM

4000





## **DNM 4000**

The DNM 4000 is a compact vertical machining center with a 400mm Y-axis stroke and a directly-coupled 40 taper spindle. By reducing the machine's width, the footprint has been minimized but productivity, owing to the DNM 4000's high acceleration/deceleration rates, has been increased.





## **EASY OPERATOR ACCESS AND EXCELLENT CHIP DISPOSAL**

- Designed with two doors for easy operator access to the working area.
- Bed flushing occurs on both left and right sides to optimize chip removal. This is especially useful when high chip volumes are produced.

## STANDARD DIRECTLY-COUPLED SPINDLE FOR HIGHER PRODUCTIVITY

- The directly-coupled spindle reduces vibration and noise, thereby improving the machine's performance and environmentalfriendliness
- Higher productivity is achieved by improving and increasing the machine's acceleration/ deceleration rates

## AN ENVIRONMENTALLY-FRIENDLY MACHINE DESIGNED FOR RELIABLE **AND EASY OPERATION**

- Thermal error compensation function incorporated as standard.
- The Easy Operation function (Ez work) can be viewed in the pop-up window of the main NC screen for convenient machine operation.
- Grease lubrication for the roller guideways is a standard feature and is a cleaner, greener, more efficient and more cost-effective lubrication system. 3

## **BASIC STRUCTURE**

The DNM 4000 is a compact, high-productivity vertical machining centre with a #40 spindle delivering outstanding cutting performance.

### **Travel distance**

X axis

**520** mm 20.5 inch

Y axis

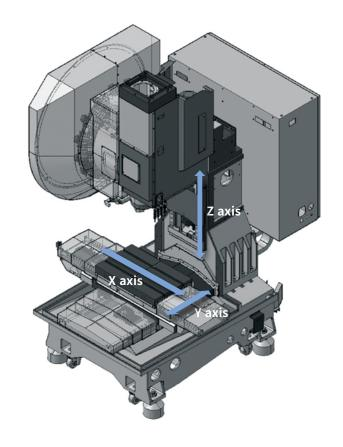
**400** mm 15.7 inch

Z axis

**480** mm 18.9 inch

## **CNC** system

- · DN Solutions FANUC i
- · SIEMENS



## **Axis system**

Environmentally-friendly grease lubrication is used as standard for the axis feed system, and Rollertype LM Guideways enhance rigidity.

Rapid traverse rate (X / Y / Z axis)

**48** m/min 1889.8 ipm

Roller-type LM guides are provided as a standard feature



## Grease lubrication for all axes is a standard feature

### **Grease lubrication system**

The standard grease lubrication system eliminates the need for an oil skimmer and reduces lubrication costs by about 60% compared to oil lubrication.

Yearly maintenance cost

Мах.

60%



## SPINDLE | TABLE | TOOL CHANGE SYSTEM

Directly-coupled spindles, with the dual contact tool and spindle interface, are a standard feature and help reduce vibration and noise whilst enhancing productivity, the working environment and machining accuracy. An increase in table size and the maximum load capacity, over the previous model, improves the machine's flexibility and application potential.

Dual contact tool system support as standard.

Max. spindle speed

FANUC / SIEMENS

**12000** r/min

Max. spindle motor power FANUC / SIEMENS

**18.5** kW / **16.5** kW 24.8 Hp / 22.1 Hp

Max. spindle motor torque FANUC / SIEMENS

**117** N.m / **141** N.m 86.3 ft-lbs / 104.1 ft-lbs

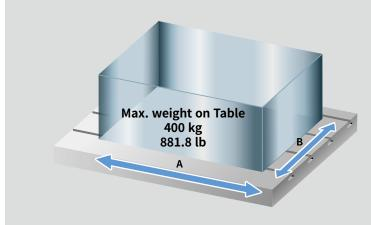
Max. weight on Table

**400** kg 881.8 lb

Table size (A x B)

**650** x **400** mm 25.6 x 15.7 inch





## **Tool Change System (ATC)**

The highly-reliable tool magazine can accommodate up to 20 tools as standard.

**Tool storage capacity** 

**20** ea

**Tool-to-Tool time** 

**1.3** sec

Chip-to-Chip\* time

**2.6** sec

\* The Chip-to-Chip time has been tested in accordance with DN Solutions's strict testing conditions, but may vary depending on different conditions.



## MACHINING PERFORMANCE

The machine's highly rigid structure with the 40 taper spindle ensures the best machining performance in its class.

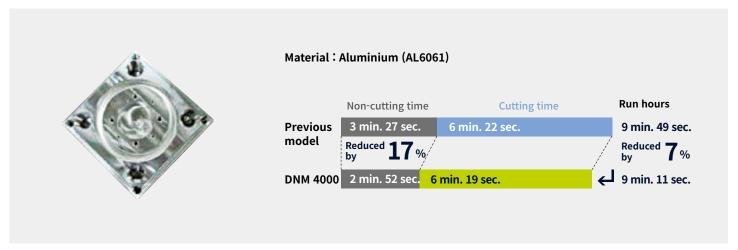
## **Cutting performance**

High-rigidity machining can be undertaken with speed and precision. 12000r/min, Direct, 18.5/11kW (24.8/14.8 Hp)

Face mill (ø80mm) Carbon steel (SM450					
Chip removal rate cm3/min (inch3/min)	Spindle speed r/min	Feedrate mm/min (ipm)	3.45mm (0.1igch)		
596 (36.4)	1500	2700 (106.3)	(0.11(ich) 64mm (2.5 inch)		
Face mill (ø80mm) Aluminium(AL6061)					
Chip removal rate cm3/min (inch3/min)	Spindle speed r/min	Feedrate mm/min (ipm)	(O Single)		
2016 (123.0)	1500	6300 (248.0)	(0.2 inch) 64mm (2.5 inch)		
Drill (ø50 mm) Carbon steel (SM45C)	Drill (ø50 mm) Carbon steel (SM45C)				
Chip removal rate cm3/min (inch3/min)	Spindle speed r/min	Feedrate mm/min (ipm)	Ø50mm (Ø2.0 inch		
530 (32.3)	1500	270 (10.6)			
Tap Carbon steel (SM45C)					
Tap size mm (inch)	Spindle speed r/min	Feedrate mm/min (ipm)			
M36 (1.4) x P4.0	221	884 (34.8)			
M3 (0.1) x P0.5	3000	1500 (59.1)			

<sup>\*</sup> The results, indicated in this catalogue, are provided as examples only. They may not always be achieved owing to different cutting and environmental conditions.

## **High Productivity**



<sup>\*</sup> The results, indicated in this catalogue, are provided as examples only. They may not always be achieved owing to different cutting and environmental conditions.

## STANDARD | OPTIONAL SPECIFICATIONS

Various optional features are available to meet customers' specific machining requirements and applications.

Description	Features				DNM 4000
Spindle	12000 r/min		Direct 18.5/11 kW (24.8/14.8 Hp)		•
Spindle cooling system (Oil cooler)	12000 r/min		Direct		0
Magazin	Tool storage capacity		20 ea		•
			BIG PLUS B	T40	•
Tool shank type	ISO #40		BIG PLUS CAT40		0
			BIG PLUS DIN40		0
	Flood coolant		0.69 MPa (1.8 kW)		•
	TCC		None		•
	TSC		2 MPa (1.5kW)		0
oolant	Flushing coolant		0.10 MPa (1.1 kW)		•
	Flushing/Shower	Flushing /Shower coolant	0.30 MPa (1.8 kW)		0
	Oil skimmer		Belt type		0
	MQL				0
	Chip pan				•
	Chip conveyor		Hinged type		0
	Chip Conveyor			raper type(Rear)	0
hip disposal			220 L (58.1	galon)	0
iip disposat		CAPACITY	300 L (79.3	galon)	0
	Chip bucket		380 L (100.4	galon)	0
		TYPE	ROTATION		0
		TYPE	FORKLIFT		0
racician machining antions	AICC II (200block)				•
recision machining options	SSP (Smooth Surface P	ackage)			0
	Automatic tool measure	ement	TS27R		0
	Automatic tool breakage detection				0
easurement & Automation	Automatic workpiece measurement		OMP60		0
	Automatic front door with safety device				0
	WORK LIGHT		LED LAMP		•
	OPERATOR CALL LAMP		3-COLOR SIGNAL TOWER(LED)		•
	LEVELING BLOCK & BOLT		-		•
	SMART THERMAL CONTROL		SENSORLESS TYPE(ONLY SPINDLE)		•
	ASSEMBLY & OPERATION TOOLS KIT		-		•
ccessories	4TH AXIS PREPARATION CABLING FOR SERVO/1-PNEUMATIC PIPING		FACTORY READY MADE		•
	AIR GUN				0
	Air blower				0
	Coolant gun				0
	Mist collector				0
	ANCHORING <sup>(1)</sup>		SLIDE CLAMP & CHEMINCAL ANCHOR BOLT		0
	TSA <sup>(2)</sup>		0.54		0
Customized special option	ATC AUTO SHUTTER		20 TOOL		0
			150 mm		0
	RASING BLOCK		200 mm		0
			300 mm		0
	SCALE		SCALE BUILT-IN LM GUIDE		0
	DRUM CHIPCONVEYOR		HINGE TYPE		0
			SCRAPER TYPE		0
	OIL LUBRICATION		X, Y, Z AXIS		0
	20 BAR TSC with INVERTER		50Hz → 60Hz		0
	AUTO TOOL LENGTH MEASUREMEMT		RENISHAW / LTS		0
	AUTO TOOL BREAKAGE	DETECTION	MSC/BK9(NE	EEDLE TYPE ON MAGAZINE)	0

<sup>\*</sup> Please contact DN Solutions for detailed specification information.

<sup>●</sup> Standard ○ Optional X Not applicable

<sup>(1)</sup> Please refer to foundation drawing in relation to anchoring. If more detail information want, consult with DN Solutions service (2) In case of TSC is not required and only TSA is needed, this option can be selected.

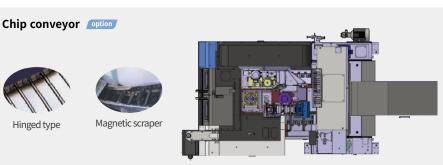
## PERIPHERAL EQUIPMENT

### Oil Cooler option


An oil cooler correlated to room temperature can be equipped for a long-term operation at high speed. Cooling oil circulates around the spindle bearings to prevent thermal error of the spindle and maintain machining accuracy.



# Raised column option When the distance between the table top and the spindle nose has to be extended to accommodate, for example, a rotary table or fixture on the table, a raised column can be used. Height 150/200/300 mm 5.9 / 7.9 / 11.8 inch








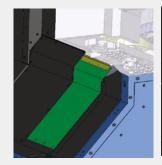
### Hydraulic / Pneumatic fixture line option

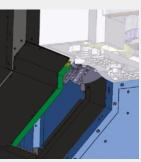
The user should prepare pipelines for hydraulic/pneumatic fixtures whose detailed specifications should be determined by discussion with



### Auto shutter option

An auto shutter is included to prevent chips from entering the tool magazine during high speed machining of Aluminium parts.






## AWC system option

The optimized solution to realize compact automation system through automatic work-piece change system.







## **DN SOLUTIONS FANUC i PLUS**

DN Solutions Fanuc i Plus is optimized for maximizing customer productivity and convenience.

## 15 inch screen + new operation panel

DN Solutions Fanuc i Plus' operation panel enhances operating convenience by incorporating common-design buttons and layout, and features the Qwerty keyboard for fast and easy operation.

### **DN Solutions Fanuc i Plus**

- 15 inch color displayIntuitive and user-friendly design

## **USB & PCMCIA card OWERTY** keyboard

- EZ-guide i standard



### iHMI touchscreen option

iHMI provides an intuitive interface that uses a touchscreen for quick and easy operation.

## Range of applications

Providing various applications related to planning, machining, improvement and utility, for customer convenience.



## NUMERIC CONTROL SPECIFICATIONS

## **FANUC**

Item		Specifications	DN Solutions Fanuc i (0i Plus) DNM 4digit
	Controlled axes		3 (X,Y,Z)
Controlled axis	Simultaneously controlled axes		4 axes
	Additional controlled Axis	Add 1 Axis (5th Axis)	•
Data input/output	Fast data server		0
	Memory card input/output		•
	USB memory input/output		•
	Large capacity memory(2GB)*2	Available Option only with 15" Touch LCD (iHMI Only) *2)	0
	Embedded Ethernet		•
nterface function	Fast Ethernet		0
	Enhanced Embedded Ethernet function		•
O	DNC operation	Included in RS232C interface.	•
Operation	DNC operation with memory card		•
	Workpiece coordinate system	G52 - G59	•
	Addition of workpiece coordinate system	G54.1 P1 X 48 (48 pairs)	•
Program input	Tool number command		T4 digits
	Tilted working plane indexing command	G68.2 TWP	
	Al contour control I	G5.1 Q_, 40 Blocks	X
	Al contour control II	G5.1 Q_, 200 Blocks	•
eed function	Al contour control II	G5.1 Q , 600 Blocks	X
	Al contour control II	G5.1 Q , 1000 Blocks *1)	X
	High smooth TCP		X
	EZ Guidei (Conversational Programming Solution)		•
Operation guidance function	iHMI with Machining Cycle	Only with 15" Touch LCD standard *2)	X
runction	EZ Operation package		•
Setting and display	CNC screen dual display function		•
	FANUC MTConnect		O
Network	FANUC OPC UA		0
Others		10.4" color LCD	X
	Display unit	15" color LCD	X
		15" color LCD with Touch Panel	•
		640M(256KB)_500 programs	X
		1280M(512KB)_1000 programs	X
		2560M(1MB)_1000 programs	X
		5120M(2MB)_1000 programs	•
	Part program storage size & Number of	10240M(4MB)_1000 programs	X
	registerable programs	20480M(8MB)_1000 programs	X
	0	2560M(1MB)_2000 programs	X
		5120M(2MB)_4000 programs	X
		10240M(4MB) 4000 programs	X
		20480M(8MB)_4000 programs	X

<sup>\*1)</sup> The number of look-ahead blocks may be changed or limited depending on the peripheral device or

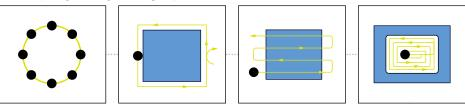
the configuration of the internal NC system. \*2) Available Option only with Fanuc i plus iHMI

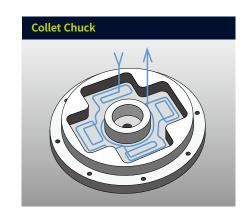
## **DN SOLUTIONS FANUC I PLUS**


### **EZ-Guide** i

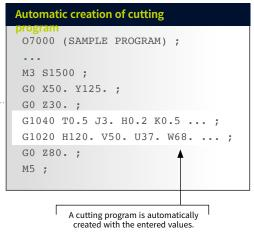
Using the DN Solutions EZ-Guide i, users can create a cutting program for any desired shape, including patterns, by entering the appropriate figures only.

### **Exemplary Programming**: Cutting shape









### **Ez work**

The software developed by DN Solutions provides a range of different functions designed for fast, efficient and convenient operation



### **Thermal Compensation**

A function to maintain high-precision machining quality by analyzing and correcting the amount of thermal displacement of a structure through a temperature sensor



## M/G-Code List Functional description of M code and G code



### **Tool Management**

Function to manage tool information [Tool information / Tool No. / Tool condition (normal, large diameter, worn / damaged, used for the rst time, manual) / Tool name]



### **Operation Rate**

Machine operation history management function by date based on load



### **Adaptive Feed Control**

Function to control feedrate so that the cutting can be carried out at a constant load (To adapt to the spindle load set up with constant load feedrate control function)



### Spindle Warm Up

A function that assists spindle warm-up for spindle life when the spindle has not been used for a certain period of time

## CONVENIENT OPERATION

## **SIEMENS 828D**

## 15.6" screen + new operation panel

The newly-designed operation panel improves the customer convenience by incorporating and using common-design buttons and layouts, and includes the familiar QWERTY keyboard for fast and easy operation.

- 15.6" display
- 10MB high capacity user memory
- USB & ethernet (standard)
- QWERTY keyboard (standard)
- High-speed calculation and simulation can be fulfilled by improved processor functionality



## **Conversational convenient function**



**Shop Mill Part Programming** 



Advanced program language programGUIDE



**Smart function** 



Simulation and machining contour monitoring



Side screen widget

## NUMERIC CONTROL SPECIFICATIONS

## **SIEMENS**

	ltem	Specifications	S828D DNM
	Controlled axes ( 제어축수 )	-	3축
Controlled axis	Simultaneously controlled axes ( 동시 제어축수 )	-	3축
Data in anthony	Memory card input/output	(Local drive)	Х
Data input/output	USB memory input/output		•
Interface function	Ethernet	(X130)	•
O	On network drive	(without EES option, Extcall)	0
Operation	On USB storage medium, e.g. memory stick	(without EES option, Extcall)	•
Dua aura in in in in	Workpiece coordinate system	G54 - G57	•
Program input	Addition of workpiece coordinate system	G505 - G599	•
	Advanced surface		•
Interpolation & Feed function	Top surface		0
	Look ahead number of block	S/W version 4.8	450
	3D simulation, finished part		•
Programming & Editing function	Simultaneous recording		•
Programming & Editing function	Measure kinematics		Χ
	DXF Reader for PC integrated in SINUMERIK Operate		0
Operation Guidance Function	ShopMill		•
Operation Guidance Function	EZ Work		•
Setting and display	Operation via a VNC viewer		•
Network	MTConnect		٥
network	OPCUA		0
	15.6" color display with touch screen		•
Etc. function	19" color display without touch screen		Х
	21.5" color display with touch screen		Х
	CNC user memory	10 MB	•
	Expansion by increments	2 ~ 12 MB	0
	Collision avoidance		Х
	Collision avoidance ECO (machine, working area)		Х

## POWER | TORQUE | TABLE DIMENSION

## **FANUC**

MAX. SPINDLE SPEED

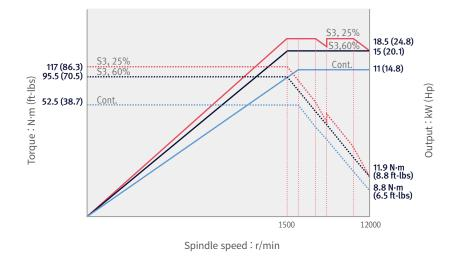
**12000** r/min

MAX. SPINDLE POWER

**18.5/11** kW 24.8/14.8 Hp

MAX. SPINDLE TORQUE

**117** N·m 86.3 ft-lbs



## **SIEMENS**

MAX. SPINDLE SPEED

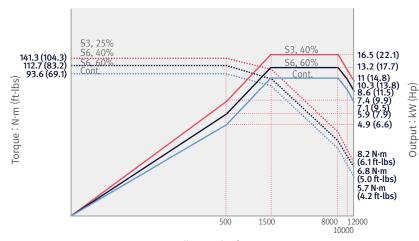
**12000** r/min

MAX. SPINDLE POWER

**16.5/11** kW 12.2/14.8 Hp

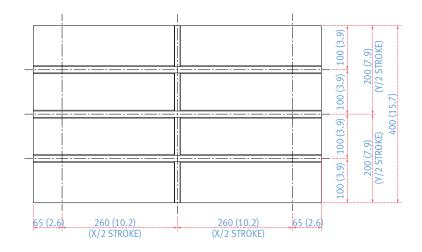
MAX. SPINDLE TORQUE

**141.3** N·m 104.3 ft-lbs

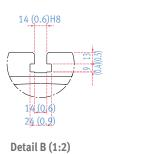


Spindle speed: r/min

## **TABLE**

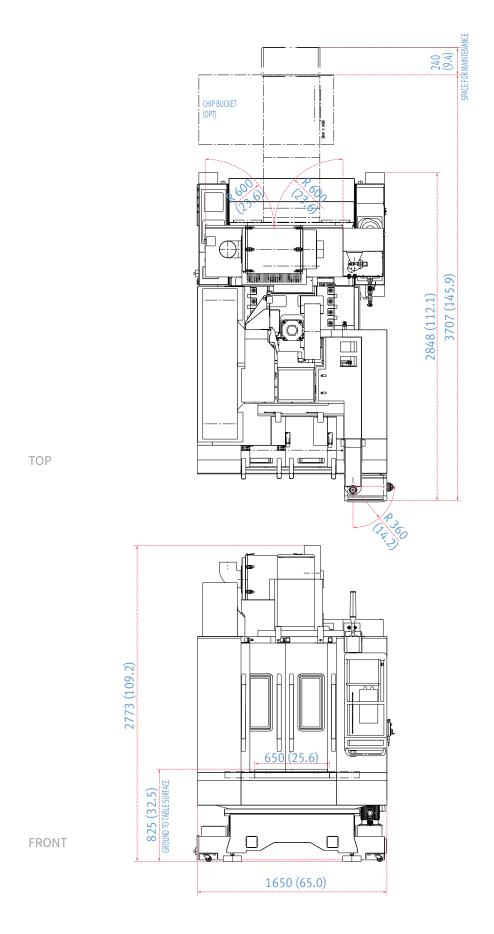


Units : mm (inch)



## **DIMENSIONS**

Units : mm (inch)



\* Some peripheral equipment can be placed in other places

## MACHINE SPECIFICATIONS

Description			Unit	DNM 4000
Travels		X axis	mm (inch)	520 (20.5)
	Travel distance	Y axis	mm (inch)	400 (15.7)
		Z axis	mm (inch)	480 (18.9)
	Distance from spindle nose to t	able top	mm (inch)	150 ~ 630 (5.9~24.8)
Table	Table size		mm (inch)	650 x 400 (25.6 x 15.7)
	Table loading capacity		kg (lb)	400 (881.8)
	Table surface type	Table surface type		T-SLOT (3-100(3.9) x 14(0.6)H8)
Spindle	Max. spindle speed	Max. spindle speed		12000
	Taper		-	ISO #40
	Max. spindle power		kW (Hp)	18.5/11 (24.8/14.8)
	Max. spindle torque	Max. spindle torque		117 (86.3)
Feedrates		X axis	m/min (ipm)	48 (1889.8)
	Rapid traverse rate	Y axis	m/min (ipm)	48 (1889.8)
		Z axis	m/min (ipm)	48 (1889.8)
Automatic Tool Changer		Tool shank	-	BT 40 {CAT40/DIN40}*
	Type of tool shank	Pull stud	-	PS806
	Tool storage capa.		ea	20
		Continuous	mm (inch)	90 (3.5)
	Max. tool diameter	Without adjacent tools	mm (inch)	125 (4.9)
	Max. tool length		mm (inch)	270 (10.6)
	Max. tool weight		kg (lb)	5 (11)
	Max. tool moment		N·m (ft-lbs)	9.8 (7.2)
	Tool selection			MEMORY RANDOM
	Tool change (Tool-to-Tool)		sec	1.3
	Tool change (Chip-to-Chip)		sec	2.6
Power	electric power supply(rated ca	electric power supply(rated capacity)		29.5
source	Compressed air supply		Mpa (psi)	0.54 (78.3)
Tank capacity	Coolant tank capacity		L (gal)	200 (52.8)
Machine Dimensions	Height		mm (inch)	2753 (108.4)
	Length		mm (inch)	2853 (112.3)
	Width		mm (inch)	1650 (65.0)
	Weight		kg (lb)	3300 (7275.3)
Control	CNC system		-	DN Solutions Fanuc i Plus

## RESPONDING TO CUSTOMERS ANYTIME, ANYWHERE

### **DN Solutions Global Network**

DN Solutions provides systems-based professional support services, before and after the machine tool sale, by responding quickly and efficiently to customers. By supplying spare parts, product training, field service and technical support, we provide the expert care, attention and assistance our customers expect from a market leader.

Global sales and service support network		51	Technical centers Technical center, Sales support, Service support, Parts support
4	Corporations	200	Service posts
156	Dealer networks	3	Factories



## CUSTOMER SUPPORT AND SERVICES

## We're there for you whenever you need us.

We help our customers operate at maximum efficiency by providing them with a range of tried, tested and trusted services - from pre-sales consultancy to post-sales support.



### **Field services**

- On-site service
- · Machine installation and testing
- Scheduled preventive maintenance
- Machine repair service



## Parts supply

- Supplying a wide range of original DN Solutions spare parts
- Parts repair service



## **Training**

- Programming, machine setup and operation
- Electrical and mechanical maintenance
- Applications engineering



## **Technical support**

- Supports machining methods and technology
- Responds to technical queries
- Provides technical consultancy







*Head Office* 22F T Tower, 30, Sowol-ro 2-gil Jung-gu, Seoul, Korea, 04637



**DN Solutions Europe** Emdener Strasse 24, D-41540 Dormagen, Germany Tel: +49-2133-5067-100 Fax: +49-2133-5067-111

## **DN Solutions India**

No.82, Jakkuar Village Yelahanka Hobil, Bangalore-560064 Tel: + 91-80-2205-6900 E-mail: india@dncompany.com

## Sales inquiry

sales@dncompany.com

China Shanghai (201612)

Tel: +86 21-5445-1155 Fax: +86 21-6405-1472

**DN Solutions China** Room 101,201,301, Building 39 Xinzhuan

Highway No.258 Songjiang District

## New Jersey 07058, United States Tel: +1-973-618-2500

19A Chapin Road, Pine Brook

Tel +82-2-6972-0370/0350 Fax+82-2-6972-0400

**DN Solutions America** 

Fax: +1-973-618-2501

## \* For more details, please contact DN Solutions.

<sup>\*</sup> Specifications and information contained within this catalogue may be changed without prior notice.



dn-solutions.com